CANADIAN PONY CLUB

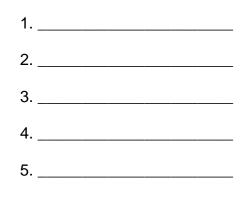


D LEVEL WRITTEN/ORAL FALL 2006

References: MH US D		Manual of Horsemanship – 12 th Edition (2002) USPC Manual of Horsemanship D Level				
Total	Marks 35	Pass 23	(65%)			
Part 1 Circle	e the best an		5 MARKS			
1. Before m	ounting, you	MH 15	USD 24-5			
a) check your girth b) feed a treat to your horse c) run up your stirrups						
2. Always di	smount a pon	MH 16				
a) ne	ar side	b) off side	c) right side	9		
3. When you	ı have finished	MH 326	USD 26			
a) dov	wn	b) up	c) taken off			
4. Another n	ame for a hor	MH 339	USD 209			
a) Ve	et	b) farrier	c) blacksm	ith		
5. Good bed	ding for a por	MH 135	USD 176			
a) ha	y	b) straw	c) salt			


Part 2	5 MARKS						
1.	It is very importa MH 153 US	T or F					
2.	You should alwa USD 144	T or F					
3.	When leading a rope should be MH 123-124	T or F					
4.	Ponies are usua MH 123 US	T or F					
5.	You don't have t going to walk an USD 7	T or F					
Part 3	Part 3 Choose the best answer for each blank. Not all answers at the bottom of the page will be used.						
1.		ndy brush you s SD 169	hould use a				
2.	After a lesson you should your pony until he is cool. USD-155						
3.	When tacking up put on the and THEN the USD 148 (1/2 mark each)						
4.	The saddle is kept from sliding by the						
5.	You should use a to clean your pony's feet daily. USD 204						
	Stirrup body brush walk	saddle bridle hoof pick	halter curry comb	wash girth			





USD 249 261-2

Part 5 Label the parts of the saddle.



USD 248

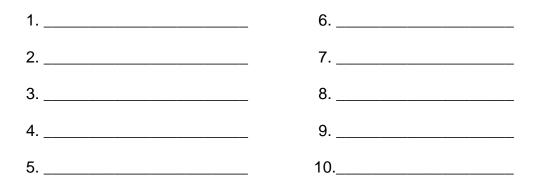
5 MARKS

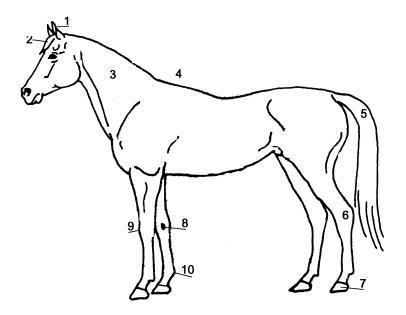
5 MARKS

Page 4 of 4

Part 6 Label the parts of the Horse.

USD 231 MH inside back cover





10 MARKS